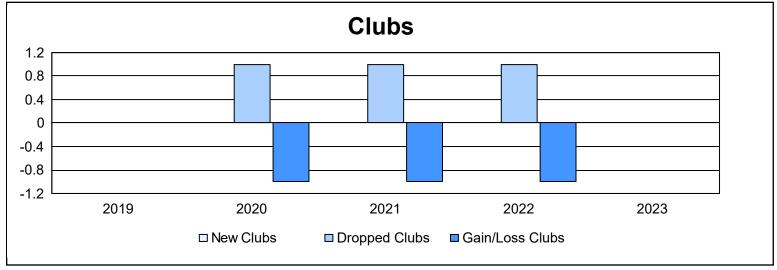
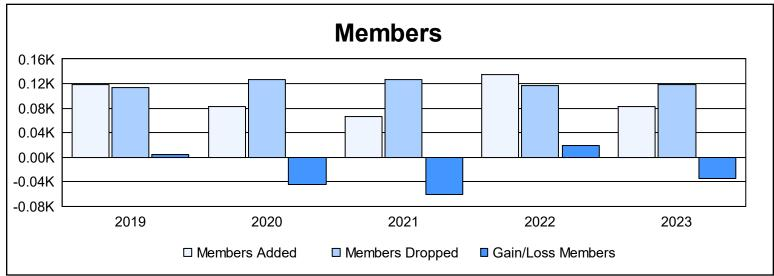
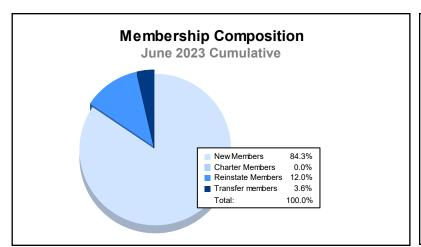
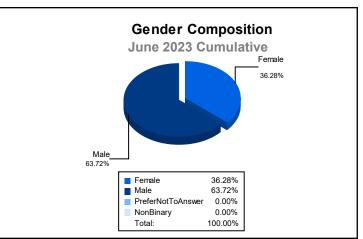
District 12 I As of June 2023 Cumulative

Year	New Clubs	Dropped Clubs	Gain/ Loss Clubs	New Members	Charter Members	Reinstate Members	Transfer Members	Total Member Added	Total Members Dropped	Gain/ Loss Members
2018-2019	0	0	0	104	0	10	5	119	114	5
2019-2020	0	1	-1	66	1	8	8	83	127	-44
2020-2021	0	1	-1	63	1	1	1	66	126	-60
2021-2022	0	1	-1	119	1	10	5	135	116	19
2022-2023	0	0	0	70	0	10	3	83	118	-35
Average	0	1	-1	84	1	8	4	97	120	-23









MBR0065 Page 2 of 2 5/10/2024 0:26:59PM